

RI Drought Steering Committee NWS Update

Tuesday February 14th 2023

Prepared by: National Weather Service Boston/Norton, MA



www.weather.gov/box



Drought Indices from RIWater 2030

Recovery Criteria

Current Drought Phase	Next Drought Phase	Reduce Drought Phase by one category
Emergency	Emergency-continued below normal conditions	Groundwater levels at or above normal and no precipitation deficit for past 3 months; and/or water resource problems which prompted the emergency have abated
Warning	Emergency-worsening conditions or continued below normal conditions	2 consecutive months of groundwater levels at or above normal and near normal precipitation for past 6 months
Watch	Warning-worsening conditions Watch continued below normal	2 consecutive months of groundwater levels at or above normal and near normal precipitation for past 6 months
Advisory	Watch-worsening conditions	2 consecutive months of groundwater levels at or above normal and near normal precipitation for past 3 months

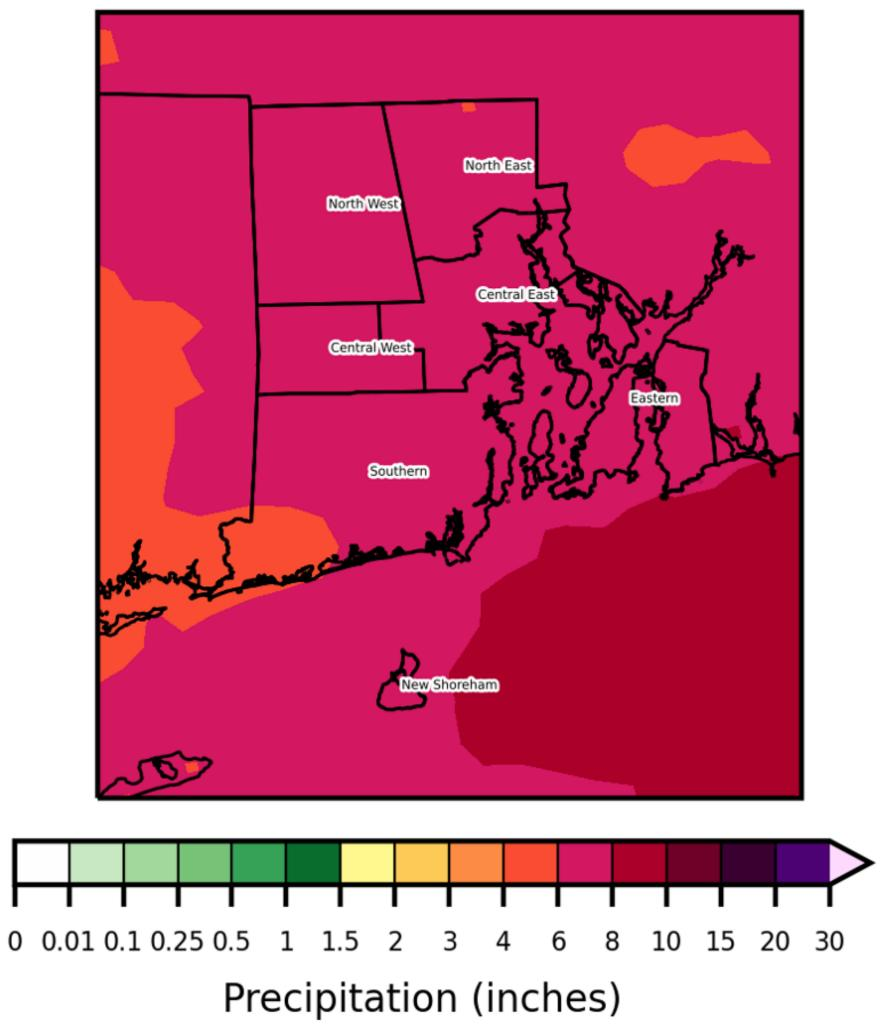
2/13/2023 4:52 PM





January 2023 Rainfall and Departure

Generally 6 to 8 inches across RI with isolated higher and lower amounts Accumulated Precipitation (inches) Precipitation Departure from Normal (inches) January 01, 2023 to January 31, 202 January 01, 2023 to January 31, 2023

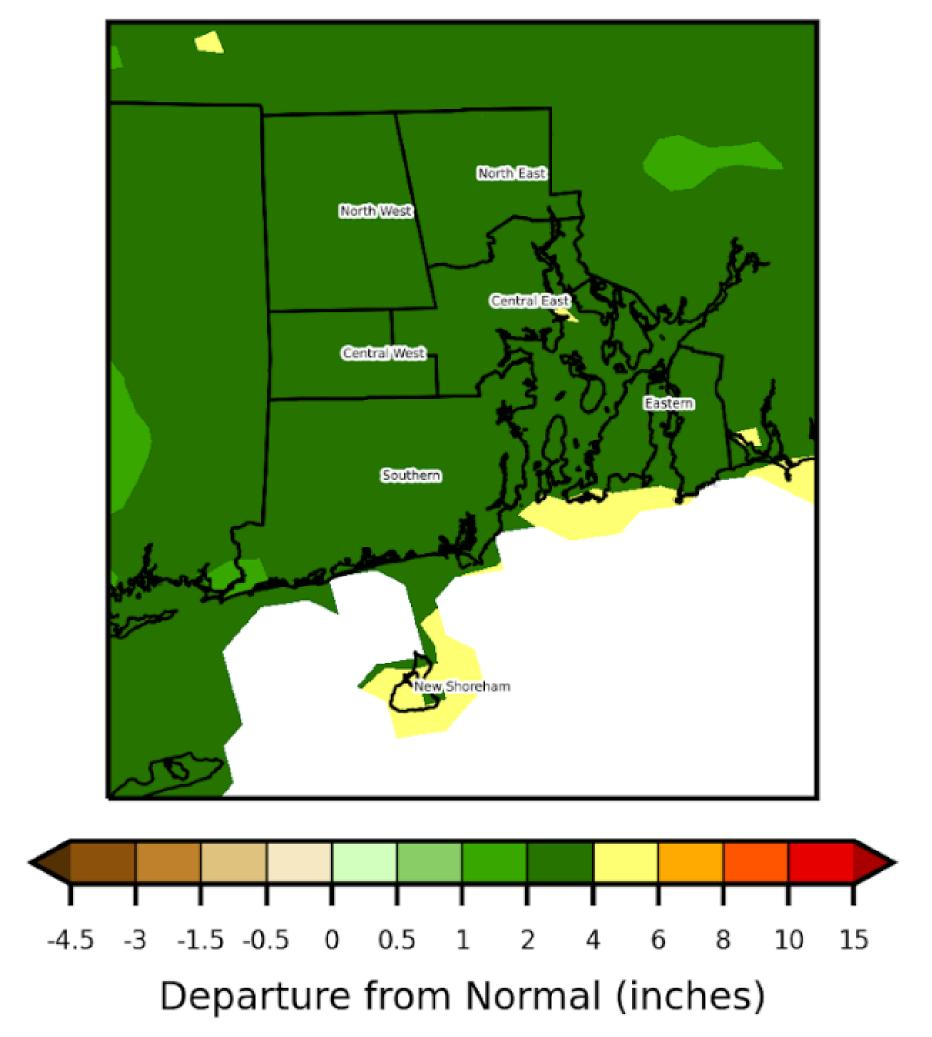


2/13/2023 4:52 PM





Boston/Norton MA WEATHER FORECAST OFFICE

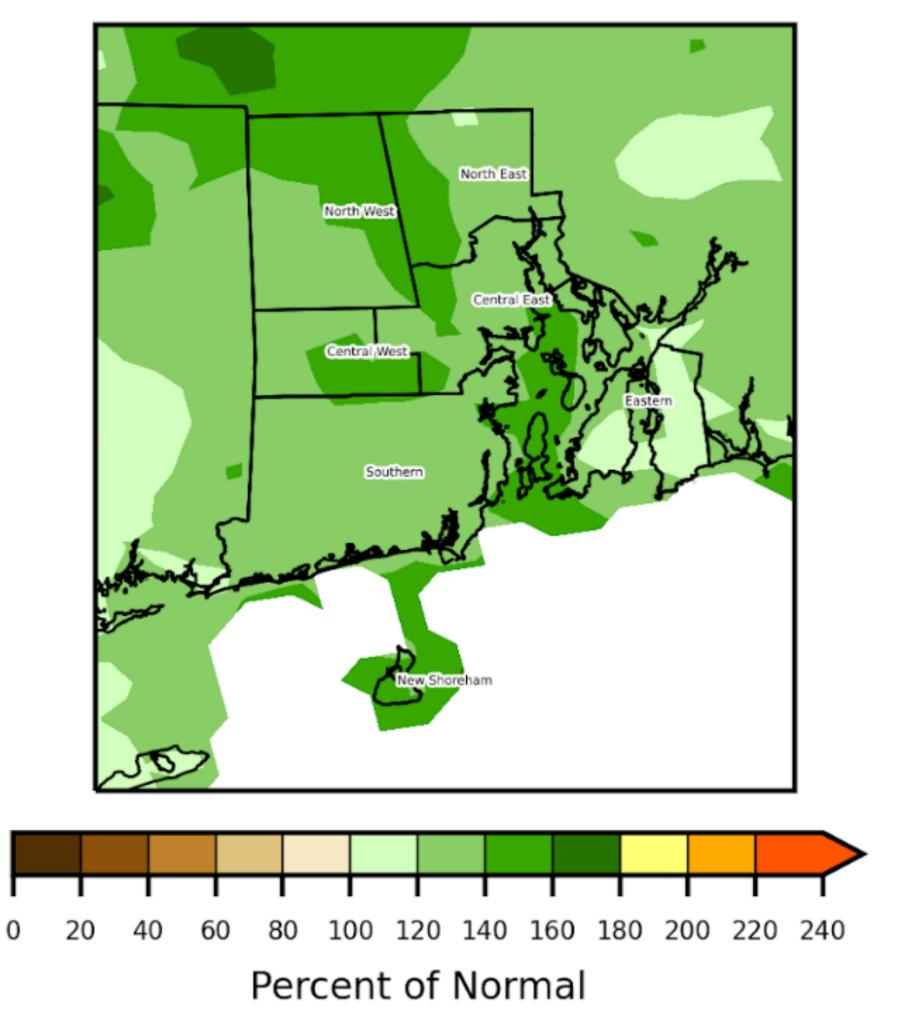


www.weather.gov/box



Nov-Jan and Aug-Jan Percent of Normal

Precipitation Percent of Normal November 01, 2022 to January 31, 20

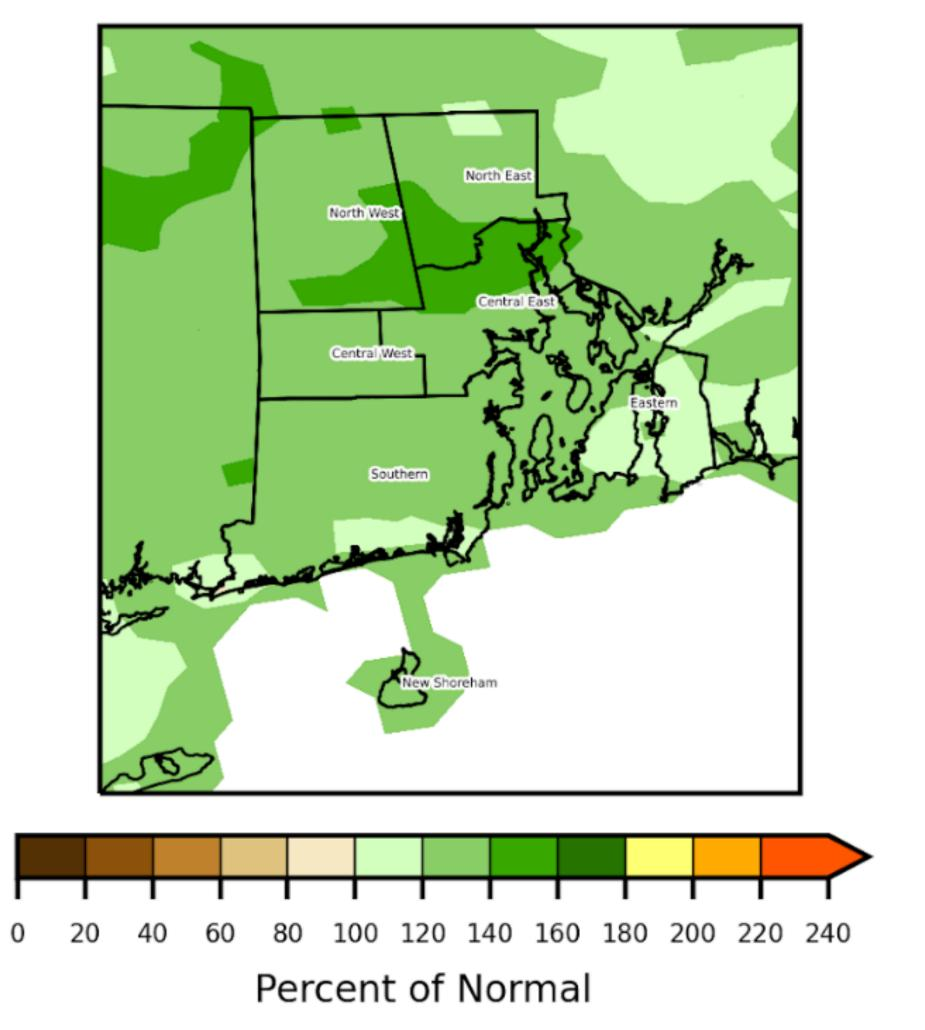


2/13/2023 4:52 PM



Boston/Norton MA WEATHER FORECAST OFFICE

Precipitation Percent of Normal August 01, 2022 to January 31, 2023

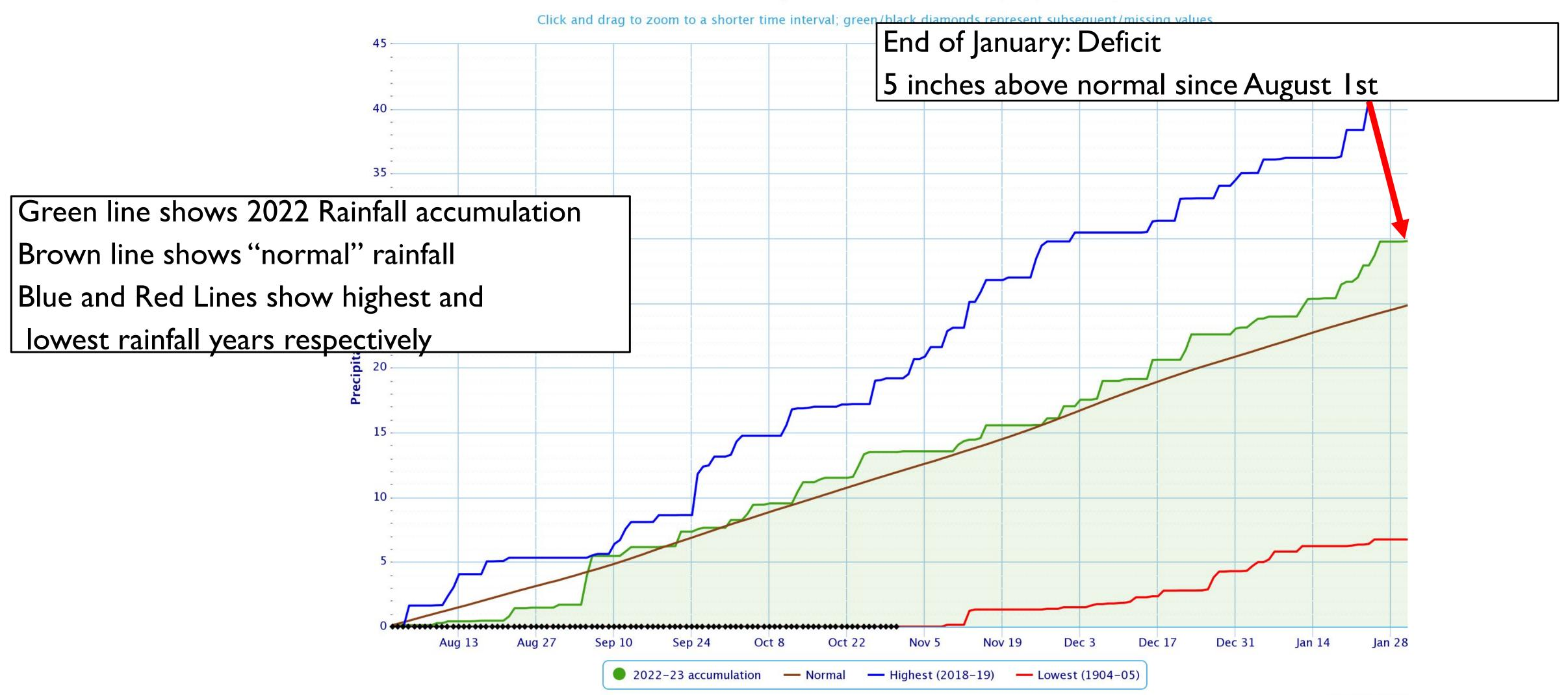


www.weather.gov/box



Rainfall Profile: Providence

Accumulated Precipitation - Providence Area, RI (ThreadEx)



2/13/2023 4:52 PM



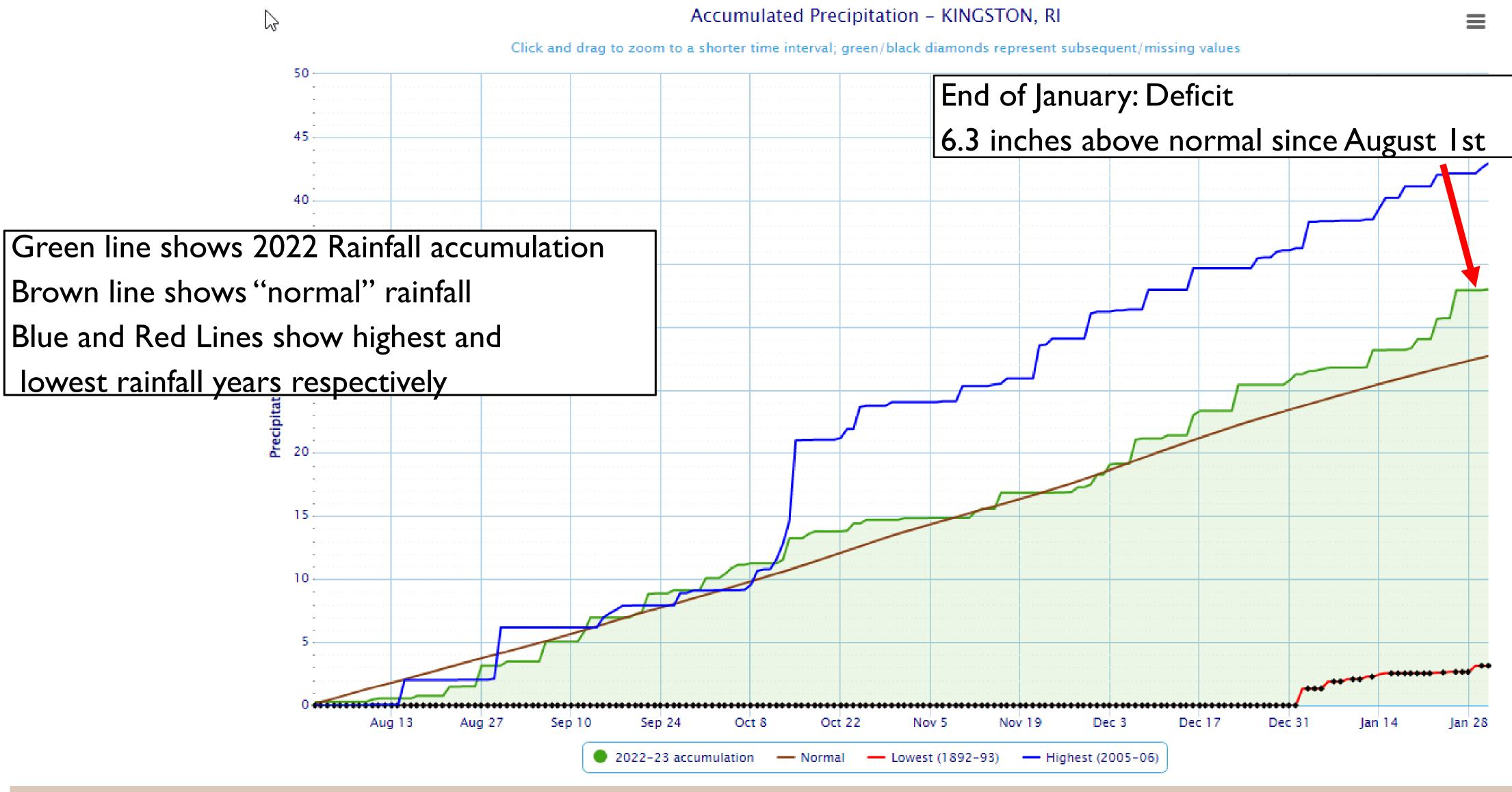
Boston/Norton MA WEATHER FORECAST OFFICE

Powered by ACIS

www.weather.gov/box



Rainfall Profile: Kingston



2/13/2023 4:52 PM



Boston/Norton MA WEATHER FORECAST OFFICE





December and Jan/Dec Rainfall by Region

RI 1-month Jan 2023	Rainfall	Departure	Percent	Normal
Northwest	7.3	2.81	163	4.49
Northeast	7.28	2.89	166	4.39
Central West	7.08	2.61	158	4.47
Central East	6.96	2.75	165	4.21
Eastern	6.98	3.07	179	3.91
Southern	7.09	3.02	174	4.07
New Shoreham	7.94	3.82	193	4.12

RI 2-month Dec 22-Jan 23	Rainfall	Departure	Percent	Normal
Northwest	14.64	4.92	151	9.72
Northeast	13.52	4.11	144	9.41
Central West	14.88	5.15	153	9.73
Central East	13.09	3.83	141	9.26
Eastern	13.36	4.87	157	8.49
Southern	11.67	2.63	129	9.04
New Shoreham	12.46	3.72	143	8.74



Boston/Norton MA WEATHER FORECAST OFFICE

- I month rainfall was well above normal for all regions
- 2 month rainfall also well above normal.
- All regions above 2 month drought advisory criteria of 65%



3 and 6-Month Rainfall by Region

RI 3-month Nov 22-Jan23	Rainfall	Departure	Percent	Normal
Northwest	17.57	3.36	124	14.21
Northeast	16.10	2.42	118	13.68
Central West	17.60	3.50	125	14.10
Central East	15.71	2.09	115	13.62
Eastern	15.96	3.32	126	12.64
Southern	13.76	0.55	104	13.21
New Shoreham	14.96	2.48	120	12.48
RI 6-month Aug 22-Jan 23	Rainfall	Departure	Percent	Normal
Northwest	35.63	7.52	127	28.11
Northeast	33.90	7.09	126	26.81
Central West	32.12	4.59	117	27.53
Central East	31.57	5.06	119	26.51
Eastern	29.07	4.24	117	24.83
Southern	27.79	1.86	107	25.93
New Shoreham	28.22	2.71	111	25.51

RI 3-month Nov 22-Jan23	Rainfall	Departure	Percent	Normal
Northwest	17.57	3.36	124	14.21
Northeast	16.10	2.42	118	13.68
Central West	17.60	3.50	125	14.10
Central East	15.71	2.09	115	13.62
Eastern	15.96	3.32	126	12.64
Southern	13.76	0.55	104	13.21
New Shoreham	14.96	2.48	120	12.48
RI 6-month Aug 22-Jan 23	Rainfall	Departure	Percent	Normal
Northwest	35.63	7.52	127	28.11
Northeast	33.90	7.09	126	26.81
Central West	32.12	4.59	117	27.53
Central East	31.57	5.06	119	26.51
Eastern	29.07	4.24	117	24.83
Southern	27.79	1.86	107	25.93
New Shoreham	28.22	2.71	111	25.51

2/13/2023 4:52 PM



Boston/Norton MA WEATHER FORECAST OFFICE

3 Month precipitation is ulletnear to above normal statewide

6 Month Rainfall also near to above normal in all regions






Rainfall by Region Last 3 Months

RI 1- month	Nov Percent	Dec Percent	Jan Percent	3-month Nov-Jan
Northwest	65	140	163	124 •
Northeast	60	124	166	118
Central West	62	148	158	125
Central East	60	121	165	115
Eastern	63	139	179	126
Southern	50	92	174	104
New Shoreham	67	98	193	120



Very wet January has offset below normal precipitation in November to yield an above normal 3 month precipitation departure

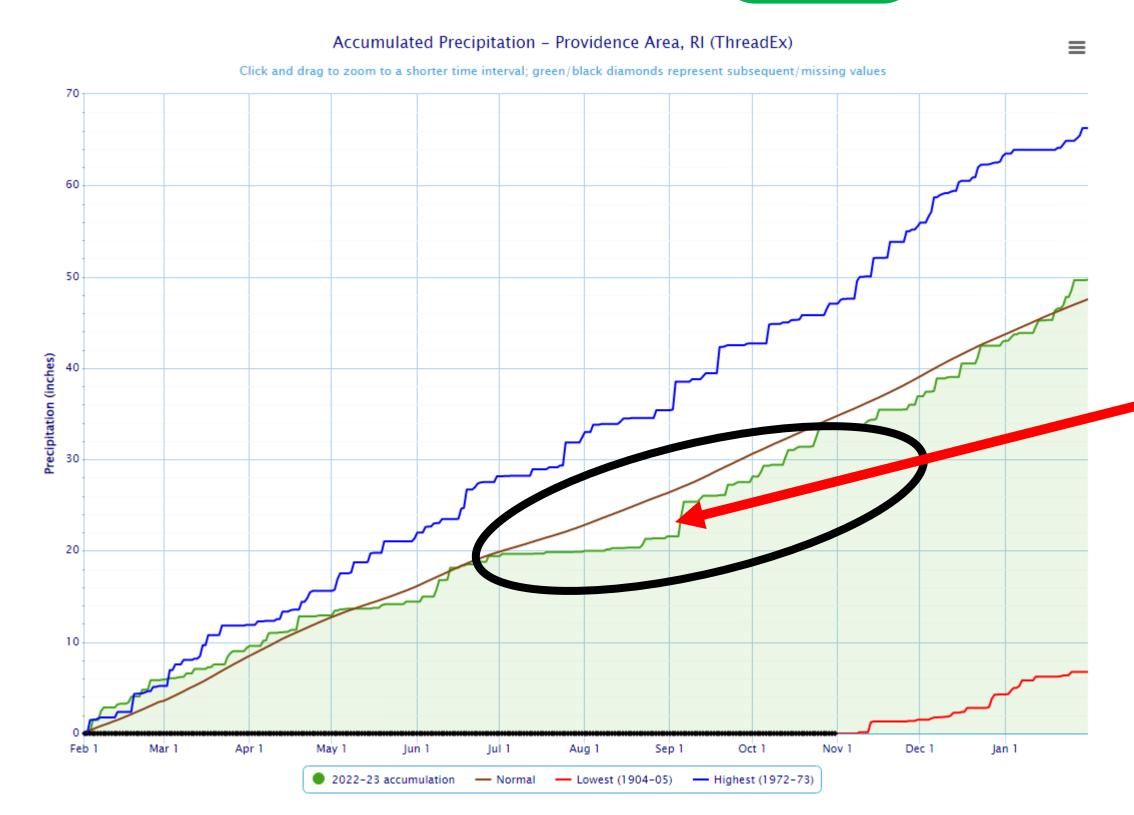






12-Month Rainfall by Region

RI 12-month Feb 21-Jan 23	Rainfall	Departure	Percent	Normal
Northwest	56.73	2.95	105	53.78
Northeast	53.92	2.26	104	51.66
Central West	53.17	2.40	105	50.77
Central East	51.18	0.87	102	50.31
Eastern	48.13	0.50	101	47.63
Southern	48.86	-1.07	98	49.93
New Shoreham	44.98	-3.42	93	48.40



2/13/2023 4:52 PM



• 12 Month rainfall is now right around normal

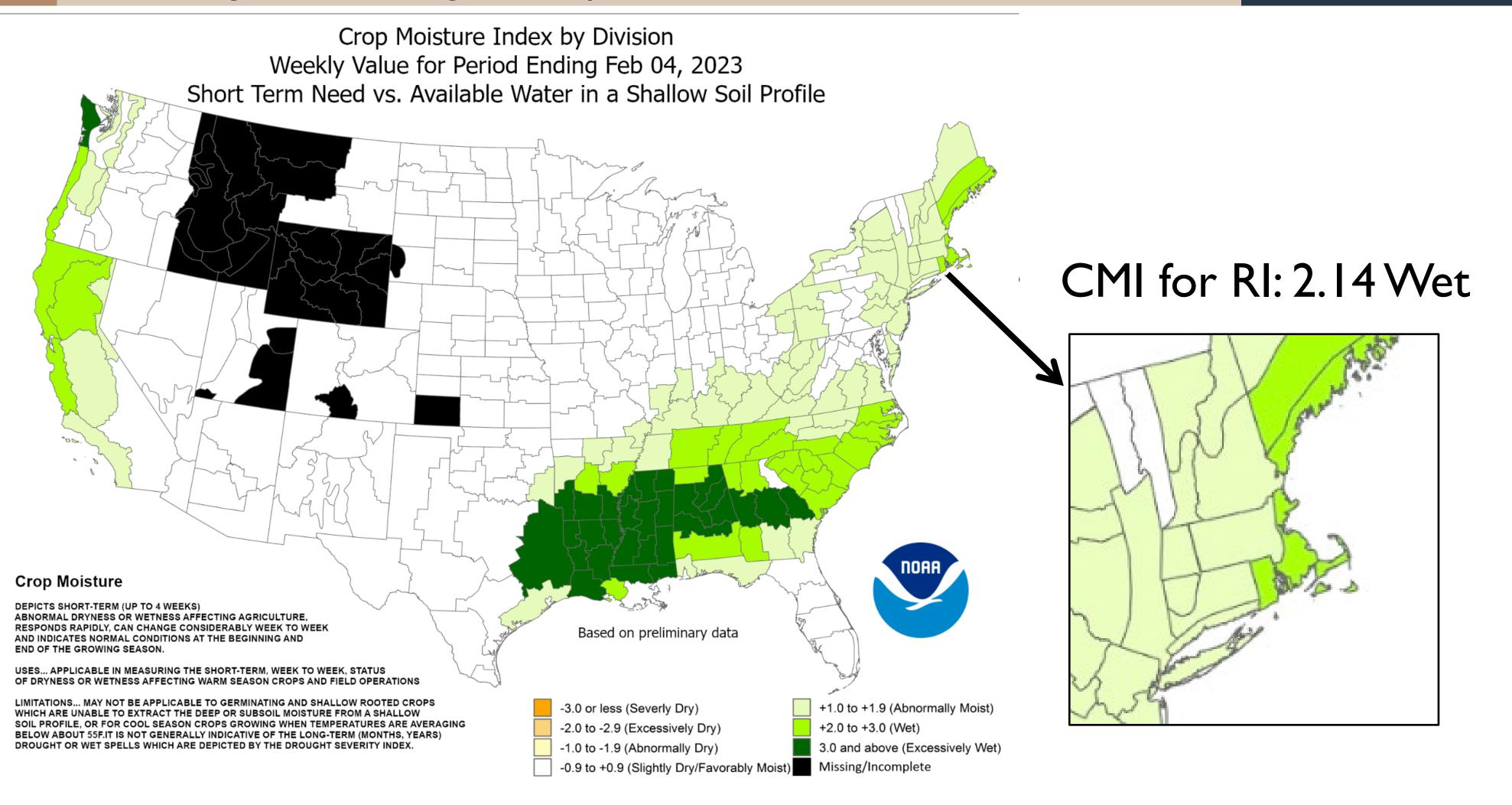
 Below normal rainfall this year was driven by an exceptionally dry first half of the summer





Crop Moisture Index

Valid through Week ending February 4th





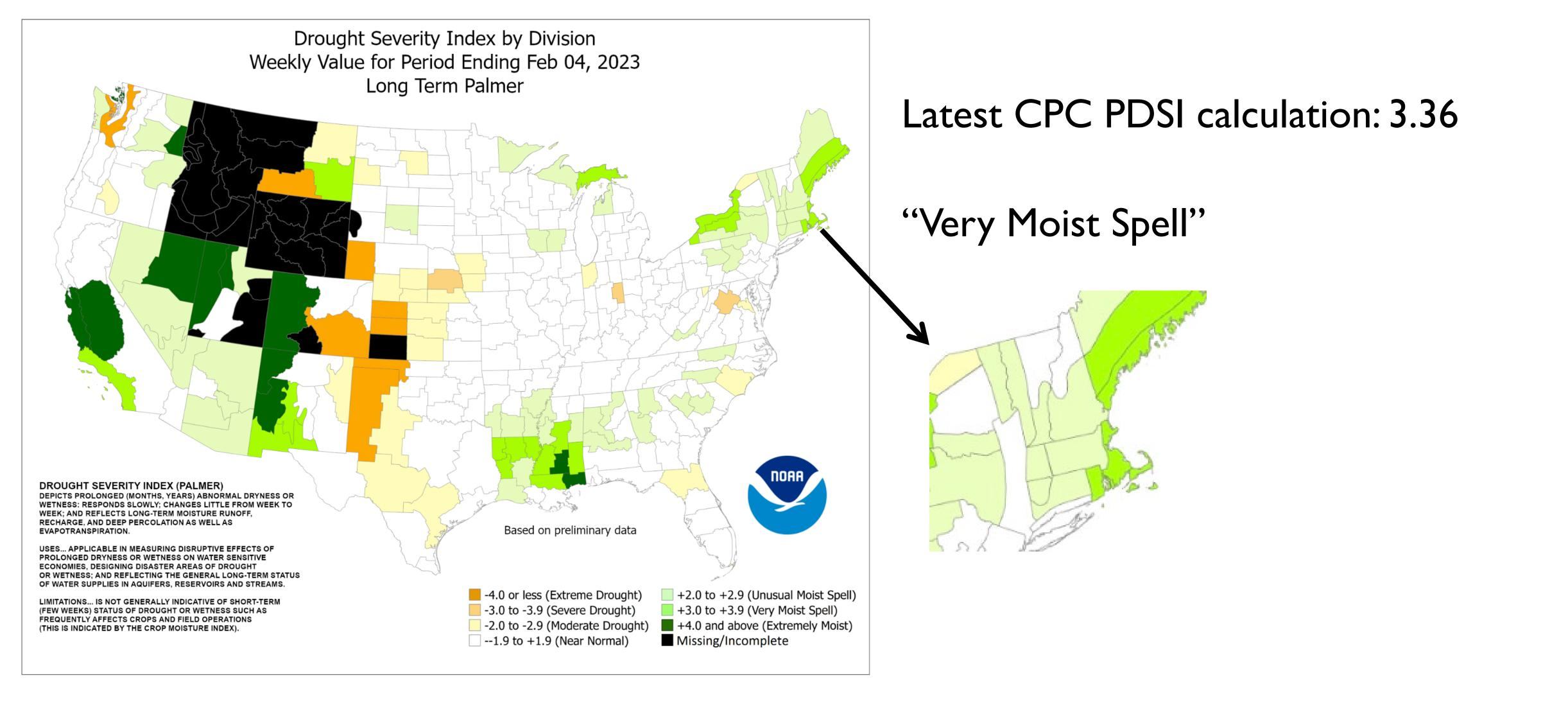
Boston/Norton MA WEATHER FORECAST OFFICE

www.weather.gov/box



Palmer Drought Index

Valid through Week ending February 4th



2/13/2023 4:52 PM



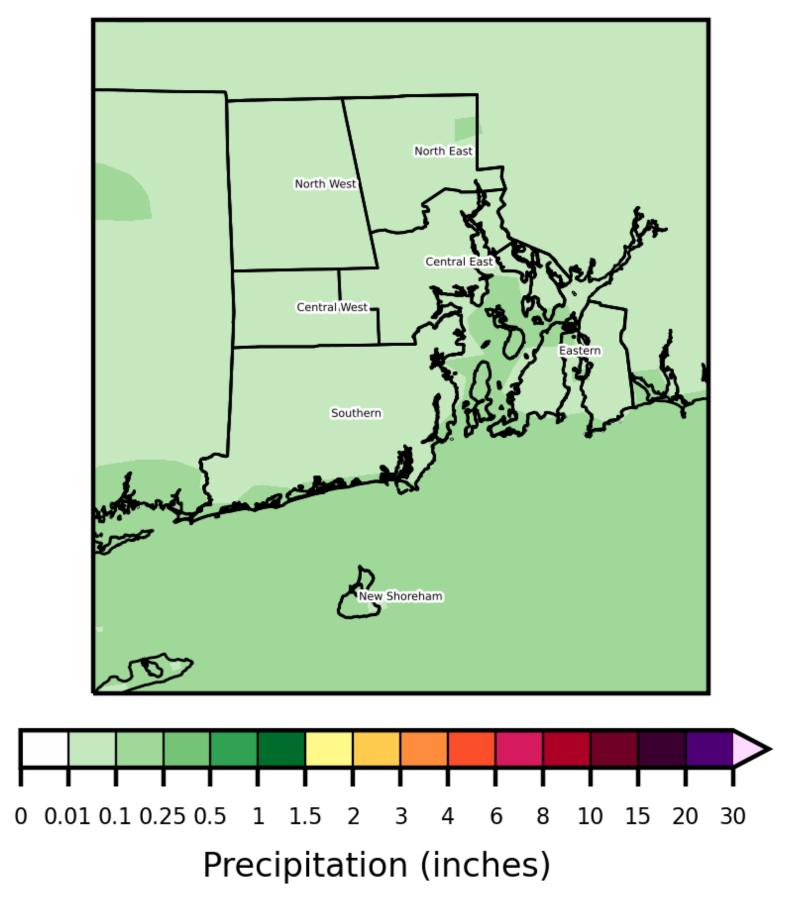
www.weather.gov/box



February Precipitation

Valid Through February 12th

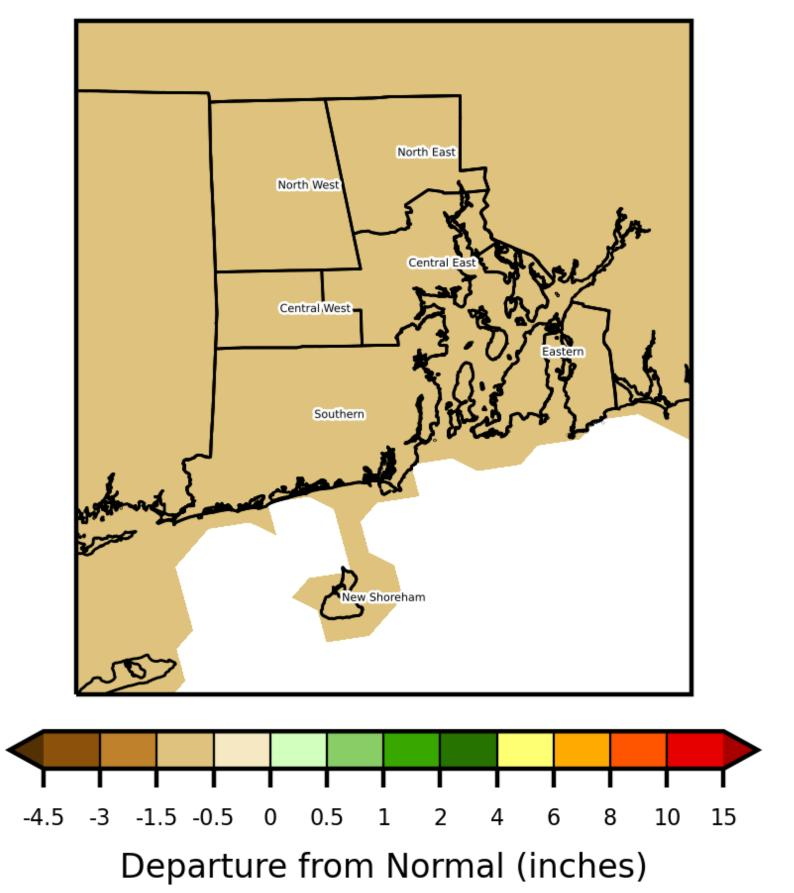
Accumulated Precipitation (inches) February 01, 2023 to February 12, 2023



2/13/2023 4:52 PM

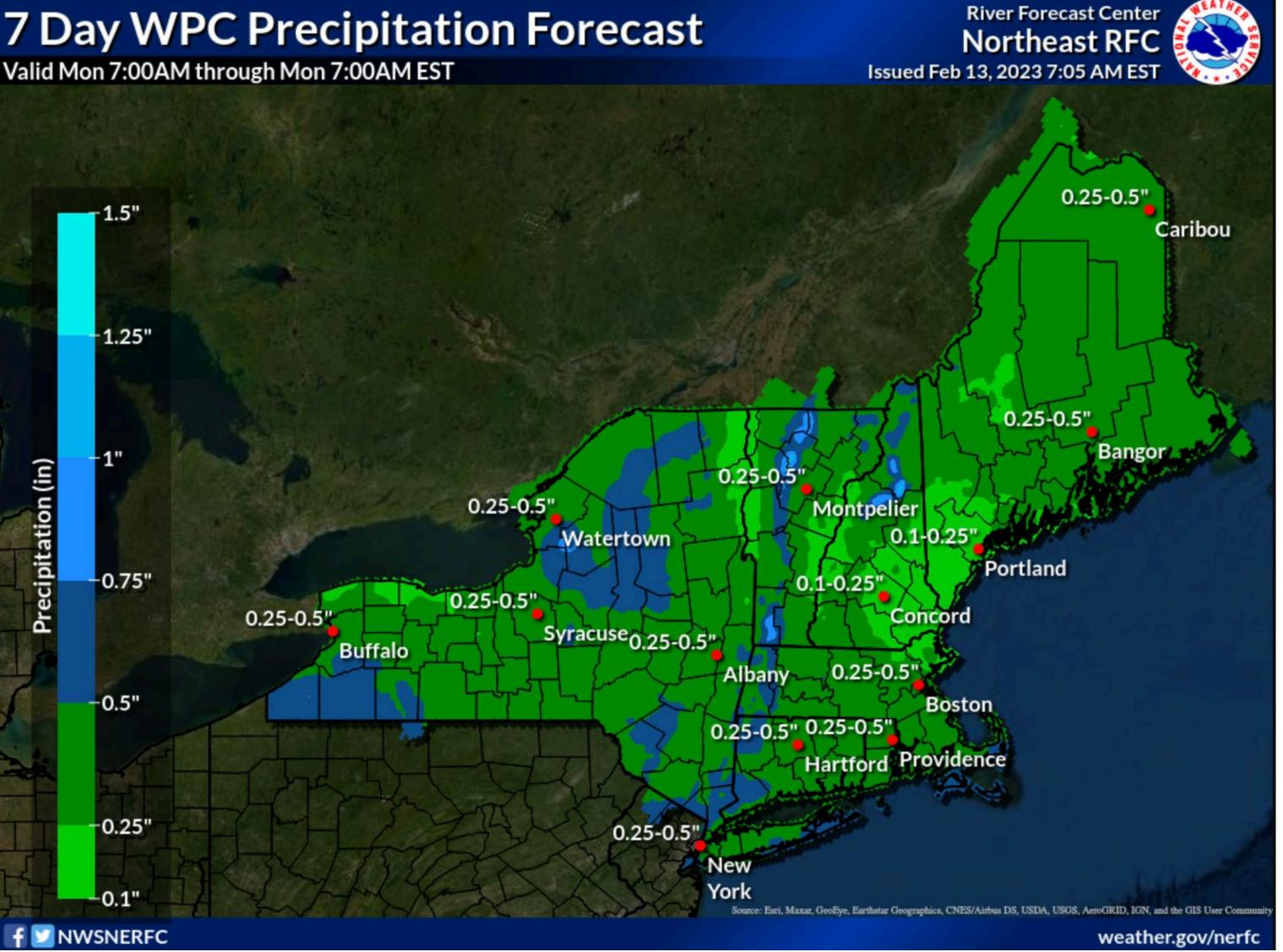


Precipitation Departure from Normal (inches) February 01, 2023 to February 12, 2023





Forecast Through 7 am Tuesday 02/14



2/13/2023 4:52 PM



Forecast through Tuesday

• Widespread 0.25 to 0.5 inches of liquid precipitation is forecast for southern New England over the next 7 days

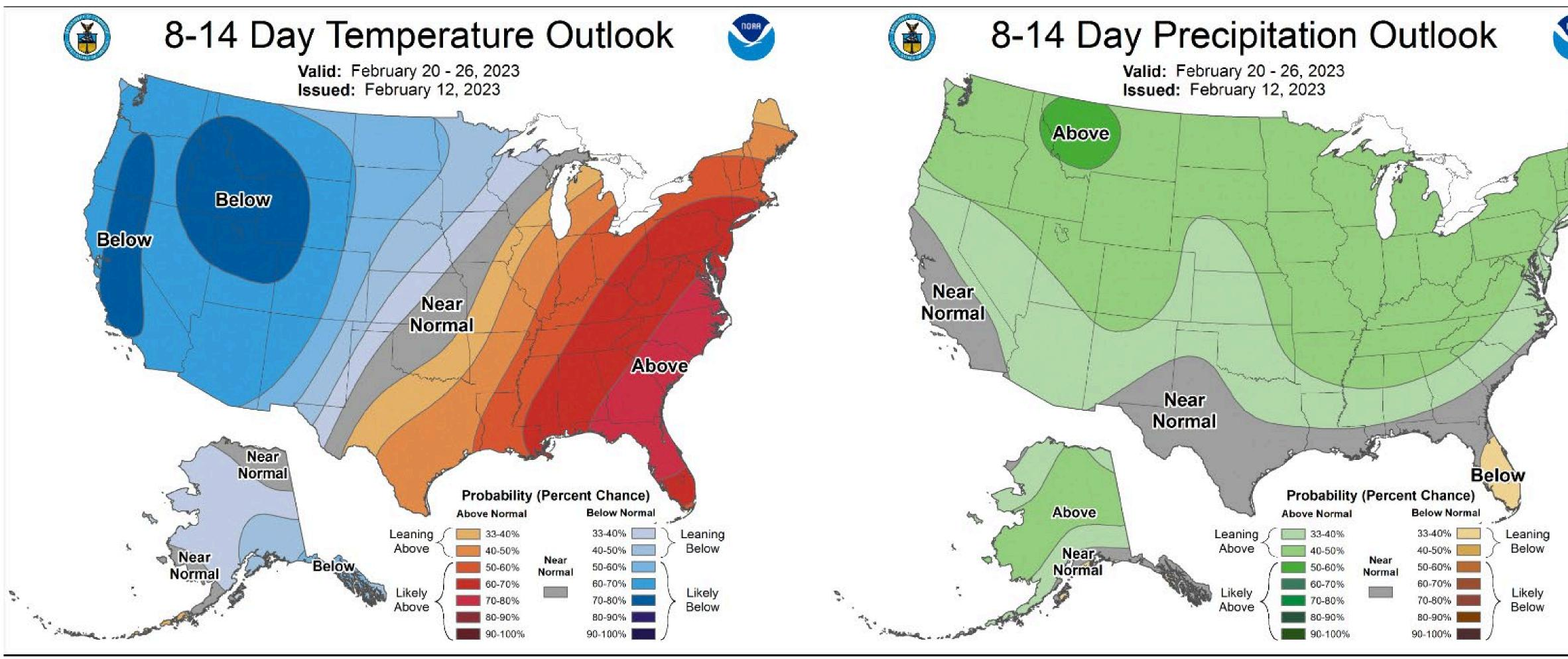
• Bulk of precipitation over the next 7 days will be from a low-pressure system set to move through the region Thursday night into Friday.





CPC 8-14 Day Outlook

February 20-26 2023



2/13/2023 4:52 PM



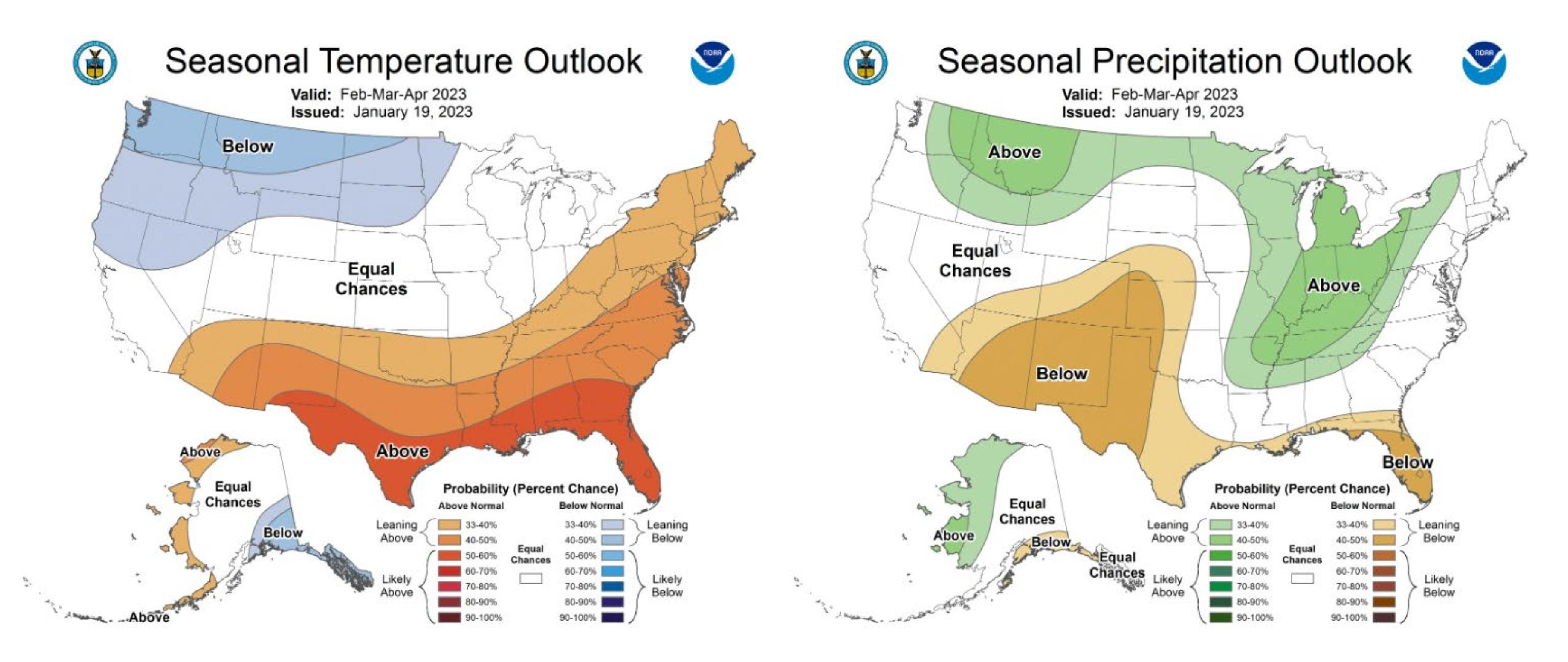
Boston/Norton MA WEATHER FORECAST OFFICE







CPC Outlook for Feb/Mar/Apr



2/13/2023 4:52 PM



